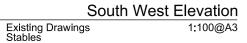
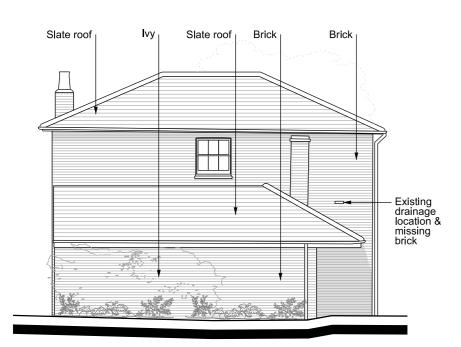
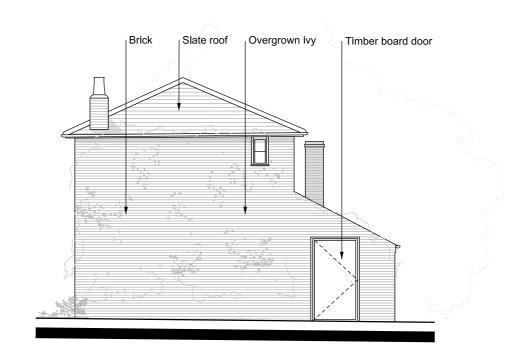
Page 193

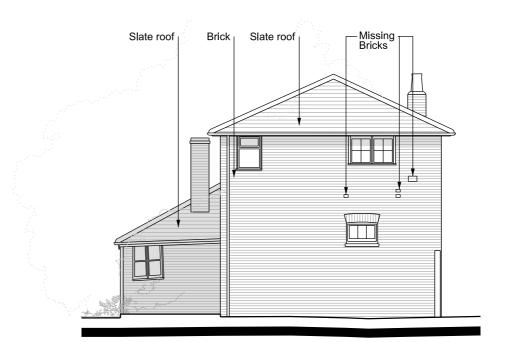




North East Elevation Existing Drawings Stables 1:100@A3 0022

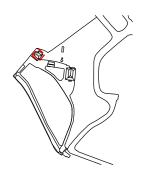


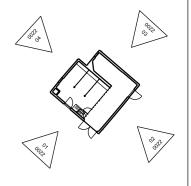
South East Elevation 0022 Existing Drawings Stables 1:100@A3



North West Elevation Existing Drawings Stables 0022 1:100@A3







Note: All doors and windows need refurbishing

2020-10-27 Planning Issue Revision Date Description

© copyright Wimshurst Pelleriti, all rights reserved 2020

Do not scale-off this drawing. Wimshurst Pelleriti take no responsibility To make the control of the control o

The sizing of all structural and service elements must always be checke against the relevant engineers drawings. No reliance should be placed upon sizing information shown on this drawing.

Р	roject	
	1441 -	

Little Forest Folk | Morden Lodge

Existing Elevations Stable

Drawing Number WP-0739-A-0022-E-XX 2020-10-27 Scale @ A3 Revision Date **1**: 100 P0 Drawing Purpose

PLANNING

WIMSHURST PELLERITI

0208 780 2206 Info@wp.uk.com wimshurst-pelleriti.co



This page is intentionally left blank