

Page 191

Existing Drawings Potting Shed

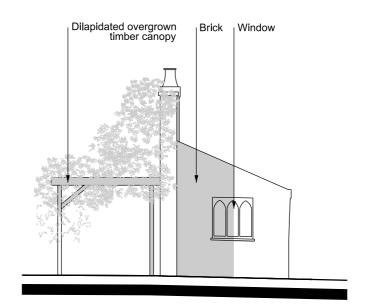
Existing Drawings Potting Shed

0024

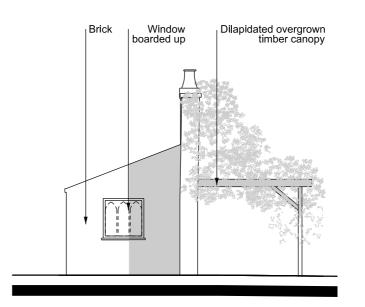
South Elevation 1:100@A3

Brick chimney I Brick Brick Tiled roof

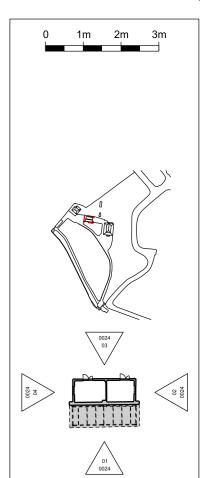
> North Elevation 1:100@A3



East Elevation 〔02〕 Existing Drawings Potting Shed 0024 1:100@A3



West Elevation Existing Drawings Potting Shed 0024 1:100@A3



Note: Building needs full refurbishment. The dilapidated timber pergola is unsafe and rotten. The windows and doors need full refurbishment. The building is also fully overgrown.

2020-10-27 Planning Issue

Revision Date Description

© copyright Wimshurst Pelleriti, all rights reserved 2020

To make the control of the control o

Do not scale-off this drawing. Wimshurst Pelleriti take no responsibility

The sizing of all structural and service elements must always be checked against the relevant engineers drawings. No reliance should be placed upon sizing information shown on this drawing.

Little Forest Folk | Morden Lodge

Drawing Title Existing Elevations Potting Shed

Drawing Number WP-0739-A-0024-E-XX 2020-10-27 Scale @ A3 Revision Date **1**: 100 P0

Drawing Purpose PLANNING

WIMSHURST PELLERITI

0208 780 2206 Info@wp.uk.com wimshurst-pelleriti.com



This page is intentionally left blank