Merton Overview and Scrutiny Pack



MPS Daily Dashboard

Reporting Period Ending: 1 March 2021

Select BCU \ Borough MPS

| 00 | F | | 0 | - | - |
|----|-----|-----|----|---|-----|
| OT | ren | ces | Čt | 5 | IJS |

| Crime Category | Sub Category | Offences Previous R12 | Offences Current R12 | Offences % Change | SDs Previous R12 | SDs Current R12 | SD Rate - Previous R12 | SD Rate - Current R12 | |
|-----------------------------------|-------------------------|-----------------------|----------------------|-------------------|------------------|-----------------|------------------------|-----------------------|---|
| TNO | TNO | 927,141 | /45,486 | -19.6% | /2,/03 | 86,017 | 7.8% | 11.5% | • |
| 222 | Total | 927,141 | 745,486 | -19.6% | 72,703 | 86,017 | 7.8% | 11.5% | |
| Burglary | Total | 79,774 | 56,385 | -29.3% | 3,706 | 3,468 | 4.6% | 6.2% | |
| Robbery | Robbery of Business P., | 2,895 | 2,136 | -26.2% | 331 | 285 | 11.4% | 13.3% | • |
| | Robbery of Personal P | 37,661 | 21,602 | -42.6% | 1,966 | 1,969 | 5.2% | 9.1% | |
| | Total | 40,556 | 23,738 | -41.5% | 2,297 | 2,254 | 5.7% | 9.5% | |
| Robbery - Mobile Phone | Total | 12,739 | 7,135 | -44.0% | 714 | 699 | 5.6% | 9.8% | • |
| Theff Person - Mobile Phone | Total | 30,496 | 17,065 | -44.0% | 240 | 224 | 0.8% | 1.3% | |
| VWO . | VWI - Domestic Abuse | 23,583 | 23,498 | -0.4% | 4,074 | 4,304 | 17.3% | 18.3% | • |
| | VWI - Non Domestic A | 53,551 | 42,555 | -20.5% | 6,247 | 6,795 | 11.7% | 16.0% | |
| മ | Total | 77,134 | 66,053 | -14.4% | 10,321 | 11,099 | 13.4% | 16.8% | |
| Domestic Abuse | Total | 89,760 | 93,948 | 4.7% | 11,855 | 13,525 | 13.2% | 14.4% | • |
| Sexual Offences | Rape | 7,976 | 7,175 | -10.0% | 287 | 334 | 3.6% | 4.7% | |
| (D | Other Sexual Offences | 12,331 | 10,883 | -11.7% | 1,076 | 1,347 | 8.7% | 12.4% | • |
| | Total | 20,307 | 18,058 | -11.1% | 1,363 | 1,681 | 6.7% | 9.3% | • |
| To GO Gun Crime | Total | 1,982 | 1,549 | -21.8% | 377 | 377 | 19.0% | 24.3% | |
| Lethal-barrelled Gun Discharges | Total | 279 | 276 | -1.1% | 55 | 74 | 19.7% | 26.8% | |
| Total Knife Crime | Total | 15,788 | 10,343 | -34.5% | 1,893 | 1,830 | 12.0% | 17.7% | |
| Knife Injury Victims (U25 Non DA) | Total | 1,608 | 1,119 | -30.4% | | - | - | - | |
| Covid-19 Flagged | Total | 54 | 4,577 | 8375.9% | - | - | | | |
| Theft | Other Theft & Handling | 131,080 | 72,800 | -44.5% | 1,456 | 1,337 | 1.1% | 1.8% | • |
| | Bicycle Theft | 19,918 | 23,713 | 19.1% | 209 | 309 | 1.0% | 1.3% | |
| | Shoplifting | 46,888 | 31,545 | -32.7% | 4,705 | 3,681 | 10.0% | 11.7% | • |
| | Theft from Person | 55,309 | 25,509 | -53.9% | 602 | 402 | 1.1% | 1.6% | |
| | Total | 253,195 | 153,567 | -39.3% | 6,972 | 5,729 | 2.8% | 3.7% | |

I & S Calls and ASB

| | Previous R12 | Current R12 | Change % |
|--|----------------|----------------|----------|
| ASB Calls | 2/2,462 | 508,879 | 86.8% |
| ASB Repeat Callers | 7,342 | 13,813 | 88.1% |
| I Calls In Target S Calls In Target | 83.7% 71.9% | 85.9% 72.8% | |



South West BCU Daily Dashboard

Reporting Period Ending: 1 March 2021

Select BCU \ Borough

South West BCU

| Offences & SDs | | | | | | | | |
|-----------------------------------|------------------------|-----------------------|----------------------|------------------------|------------------|-----------------|------------------------|-----------------------|
| Crime Category | Sub Category | Offences Previous R12 | Offences Current R12 | Offences % Change | SDs Previous R12 | SDs Current R12 | SD Rate - Previous R12 | SD Rate - Current R12 |
| TNO | INO | 67,644 | 59,106 | -12.6% | 5,270 | 6,024 | | 10.2% |
| Burglony | Total Total | 67,644 | 59,106 | -12.6% -26.6% | 5,270 403 | 6,024 | 7.8% 5.9% | 10.2% 6.1% |
| Burglary Robbery | Robbery of Business P | 6,816 204 | 5,004 1/2 | -26.6% -15.7% | 403 | 307 24 | | 14.0% |
| Robbery | Robbery of Personal P | | 1,358 | -27.7% | 129 | 108 | | 8.0% |
| | Total | 2,082 | 1,530 | -26.5% | 169 | 132 | | 8.6% |
| Robbery - Mobile Phone | Total | 502 | 384 | -23.5% | 65 | 41 | 12.9% | 10.7% |
| Theft Person- Mobile Phone VWI | Total | 742 | 605 | -18.5% | 2 | 5 | 0.3% | 0.8% |
| VWI 0 | VWI - Domestic Abuse | 1,826 | 1,923 | 5.3% | 321 | 339 | 17.6% | 17.6% |
| ω | VWI - Non Domestic A | 3,992 | 3,252 | -18.5% | 463 | 469 | 11.6% | 14.4% |
| :Q | Total | 5,818 | 5,175 | -11.1% | 784 | 808 | 13.5% | 15.6% |
| Domestic Buse Sexual Offices | lotal Rape | 6,999 623 | 7,438 566 | 6.3% -9.1% | 947 | 1,091 | 13.5% 2.2% | 14.7% 5.5% |
| Sexual Onences | Other Sexual Offences | | 986 | -9.1% -9./% | 14 119 | 31 134 | | 13.6% |
| O | Total | 1,092 1,715 | 1,552 | -9.7% - 9.5% | 119 | 134 165 | | 10.6% |
| Total Gun Crime | Total | 1,715 | 1,552 | -23.6% | 27 | 25 | | 29.8% |
| Lethal-barrelled Gun Discharges | Total | 18 | 6 | -66.7% | 6 | 3 | 33.3% | 50.0% |
| Total Knife Crime | Total | 920 | 678 | -26.3% | 122 | 123 | 13.3% | 18.1% |
| Knife Injury Victims (U25 Non DA) | Total | 95 | 85 | -10.5% | | - | | - 1 |
| Covid-19 Flagged | Total | 3 | 372 | 12300.0% | | - | | - 1 |
| Theft | Other Theft & Handling | 7,911 | 5,313 | -32.8% | 113 | 99 | 1.4% | 1.9% |
| | Bicycle I heft | 2,493 3,662 | 2,891 | 16.0% | 30 | 30 | | 1.0% |
| | Shoplitting | 3,662 | 2,475 | -32.4% | 408 | 317 | | 12.8% |
| | Thett from Person | 1,788 | 1,093 | -38.9% | 20 | 16 | 1.1% | 1.5% |
| | Total | 15,854 | 11,772 | -25.7% | 571 | 462 | 3.6% | 3.9% |

I & S Calls and ASB

| | Previous R12 | Current R12 | Change % |
|--|----------------|----------------|----------|
| ASB Calls | 19,049 | 41.741 | 119.1% |
| ASB Repeat Callers | 411 | 934 | 127.3% |
| l Calls In Target S Calls In Target | 80.7% 64.2% | 84.2% 68.8% | |



Merton Daily Dashboard

Reporting Period Ending: 1 March 2021

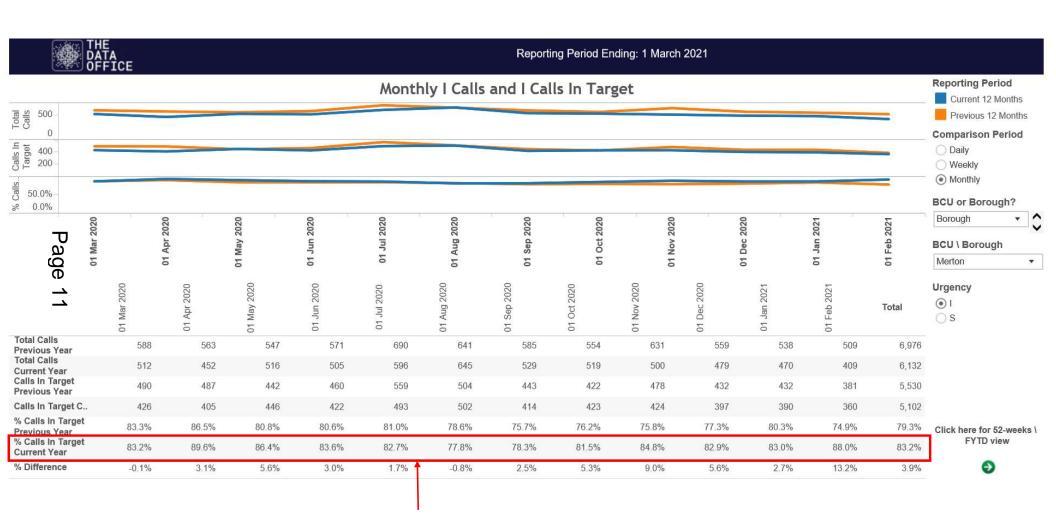
Select BCU \ Borough

Merton

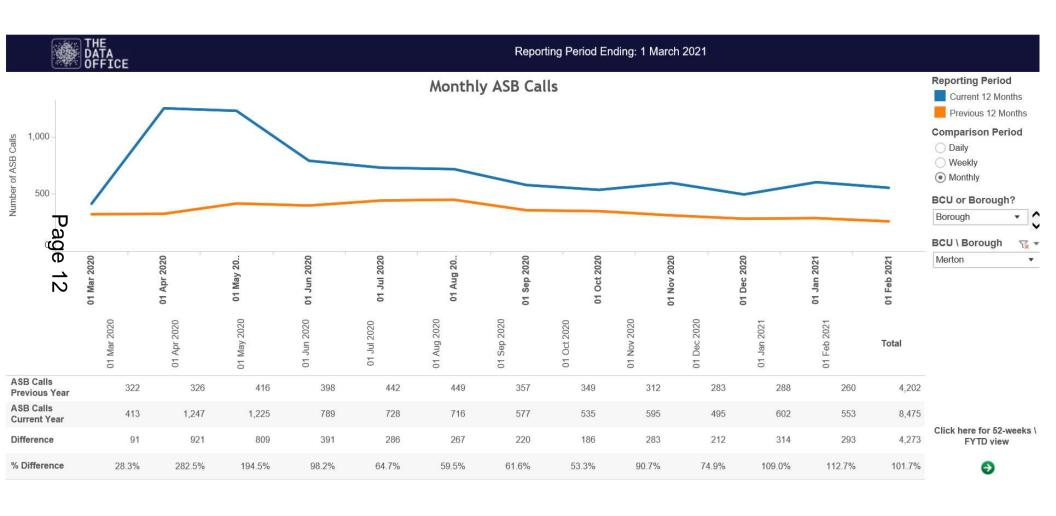
| | | | | Offences & SDs | | | | |
|-----------------------------------|-------------------------|-----------------------|----------------------|-------------------|------------------|-----------------|------------------------|-----------------------|
| Crime Category | Sub Category | Offences Previous R12 | Offences Current R12 | Offences % Change | SDs Previous R12 | SDs Current R12 | SD Rate - Previous R12 | SD Rate - Current R12 |
| ΓΝΟ | INO | 14,647 | 12,907 | -11.9% | 1,339 | 1,402 | 9.1% | 10.9 |
| Quralon: | Total Total | 14,647 1,528 | 12,907 836 | -11.9% -45.3% | 1,339 125 | 1,402 69 | 9.1% 8.2% | 10.9° 8.3° |
| Burglary Robbery | Robbery of Business P., | 1,528 | 43 | -45.3% -21.8% | 125 | 10 | 8.2% 3.6% | 23.3 |
| Robbery | Robbery of Personal P | 371 | 348 | -6.2% | 28 | 25 | 7.5% | 7.2 |
| U | Total | 426 | 391 | -8.2% | 30 | 35 | 7.0% | 9.0 |
| Robber - Mobile Phone | Total | 91 | 97 | 6.6% | 17 | 10 | 18.7% | 10.3 |
| hetorson - Mobile Phone WI | Total | 125 | 83 | -33.6% | 1 | - | 0.8% | |
| WI | VVVI - Domestic Abuse | 489 | 518 | 5.9% | 111 | 72 | 22.7% | 13.9 |
| (D | VWI - Non Domestic A | 863 | /61 | -11.8% | 120 | 104 | 13.9% | 13.7 |
| | Total | 1,352 | 1,279 | -5.4% | 231 | 176 | 17.1% | 13.8 |
| ome stic Abuse | Total | 1,852 | 1,963 | 6.0% | 277 | 296 | 15.0% | 15.1 |
| exu al S ffences | Rape | 123 | 99 | -19.5% | 2 | 8 | 1.6% | 8.1 |
| _ | Other Sexual Offences | 211 | 214 | 1.4% | 49 | 36 | 23.2% | 16.8 |
| | Total | 334 | 313 | -6.3% | 51 | 44 | 15.3% | 14.1 |
| otal Gun Crime | Total | 32 | 20 | -37.5% | 10 | 5 | 31.3% | 25.0 |
| ethal-barrelled Gun Discharges | Total | 7 | 4 | -42.9% | 6 | 2 | 85.7% | 50.0 |
| otal Knife Crime | Total | 219 | 182 | -16.9% | 35 | 31 | 16.0% | 17.0 |
| (nife Injury Victims (U25 Non DA) | Total | 29 | 23 | -20.7% | - | - | - | |
| covid-19 Flagged | Total | 0 | 89 | | | | | |
| heft | Other Theft & Handling | 1,684 | 1,083 | -35.7% | 33 | 18 | 2.0% | 1.7 |
| | Bicycle Thett | 31/ | 340 | 7.3% | 4 | 4 | 1.3% | 1.2 |
| | Shoplifting | 775 | 577 | -25.5% | 99 | 89 | 12.8% | 15.4 |
| | Theft from Person | 311 | 167 | -46.3% | 2 | 1 | 0.6% | 0.6 |
| | Total | 3,087 | 2,167 | -29.8% | 138 | 112 | 4.5% | 5.2 |

I & S Calls and ASB

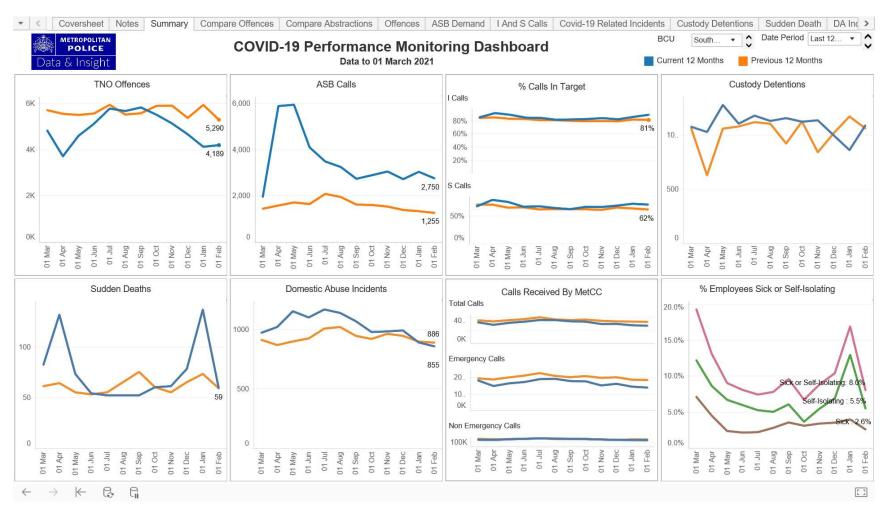
| | Previous R12 | Current R12 | Change % |
|--|----------------|----------------|----------|
| ASB Calls | 4,204 | 8,481 | 101.7% |
| ASB Repeat Callers | 89 | 186 | 109.0% |
| l Calls In Target S Calls In Target | 79.3% 60.1% | 83.2% 63.6% | |



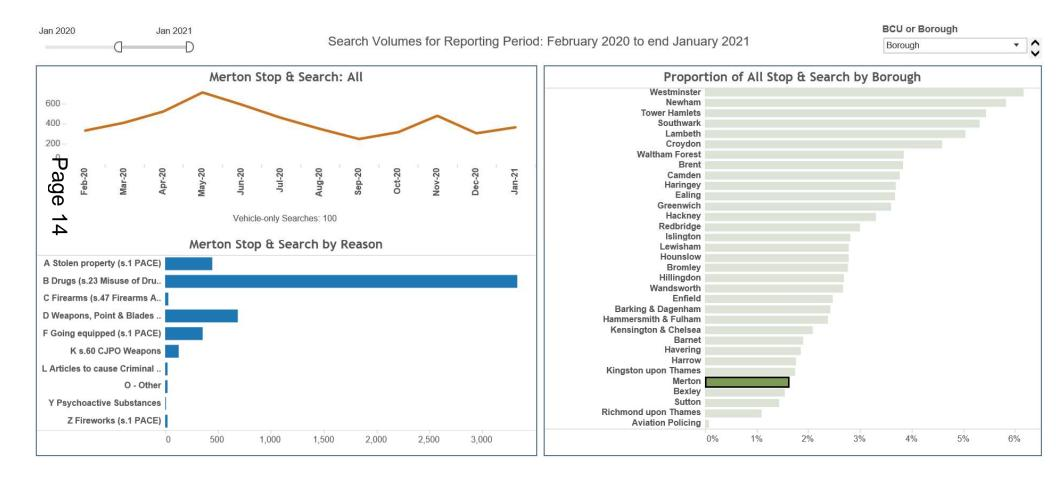
Point of merge



South West COVID Summary – 12 months

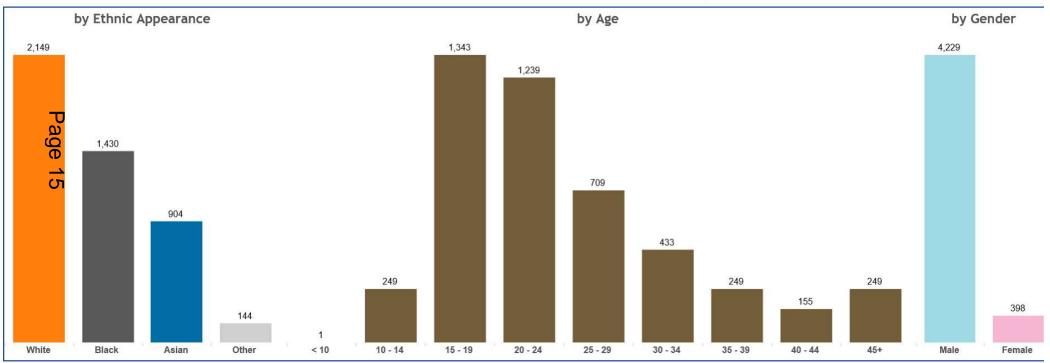


Merton Search Volume – Jan 2020-Jan 2021



Merton Search Volume by demographic

Search Volumes for the 12 Months: March 2020 to end January 2021



Merton Positive Outcome by demographic

